

# **PKUVIS Visual Analytics Suites: Solution for VAST** Challenge 2014 Mini Challenge 1,2,3

Siming Chen Chenglong Wang Zipeng Liu Zuchao Wang Zhenhuang Wang Zhengjie Miao Xiaoru Yuan



Key Laboratory of Machine Perception (Minister of Education), and school of EECS, Peking University, Bejing, China

#### Text and Social Network

We propose StoryExplorer to support news overview and interesting events/people identifying: News Timline helps users to extract timeline of a certain event by performing operations on news articles, and Resume Reader supports suspects identifying through highlighting conflicts. Together they enables user to have an overview of the data and continue analyzing details using extracted interested events and people.

## Spatial Temporal Visual Analysis

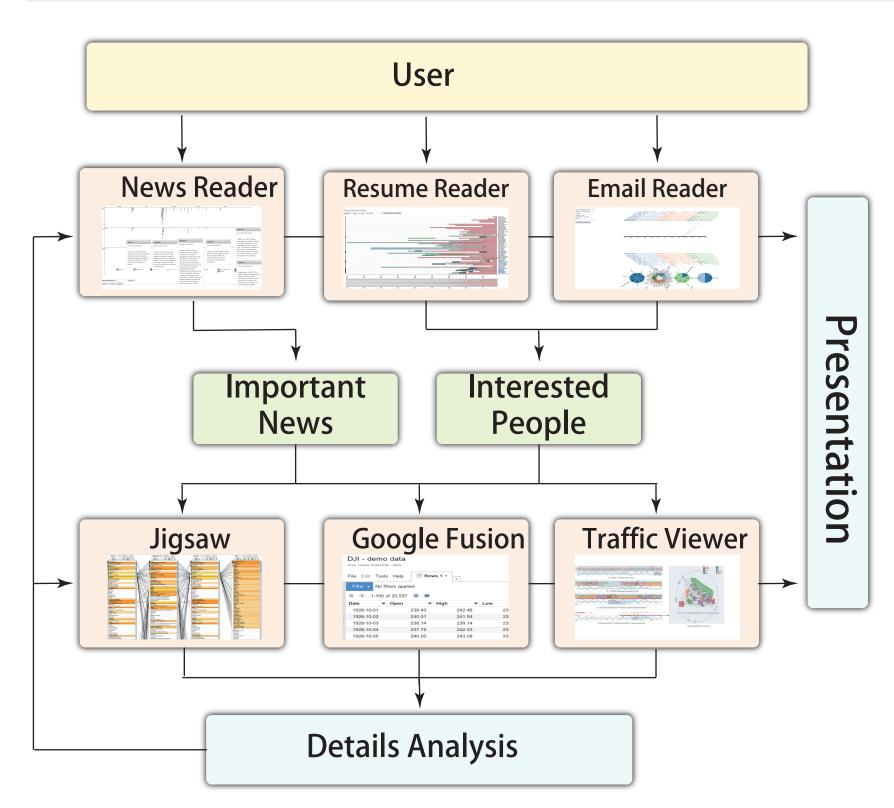
we propose MovementFinder, a multi-filter system to support data investigations from various aspects: location, time, people and event. Our system first combines related information from different datasets, including map, GPS tracks and transactions records. Then it visualizes above information with various views. Each view acts both as a visualization and a filter. Together they are able to support complex exploratory tasks.

## Streaming Tweet Analysis

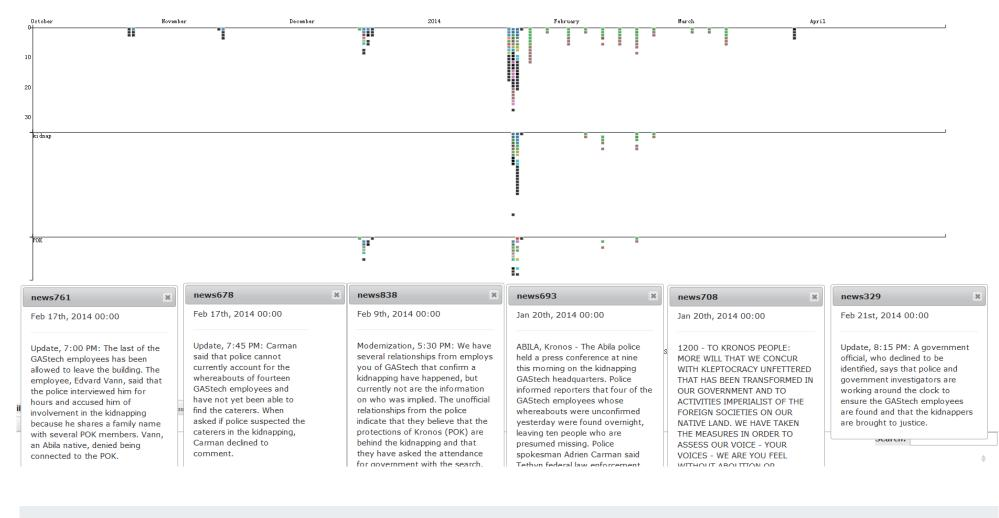
We proposed a collaborative tool for analyzing streaming messages in real time. We enabled emergency responsiveness through a keyword monitor, and built flexible filters to categorize the messages. We tagged the messages on a map automatically or manually if possible. We also had message inspectors for our teammates to cooperate simultaneously where we could focus on different tasks and share findings.

## MC1: Story Explorer: A Visual Analysis Tool for Heterogeneous Text Data

## **Exploration Pipeline**



## **News Reader**



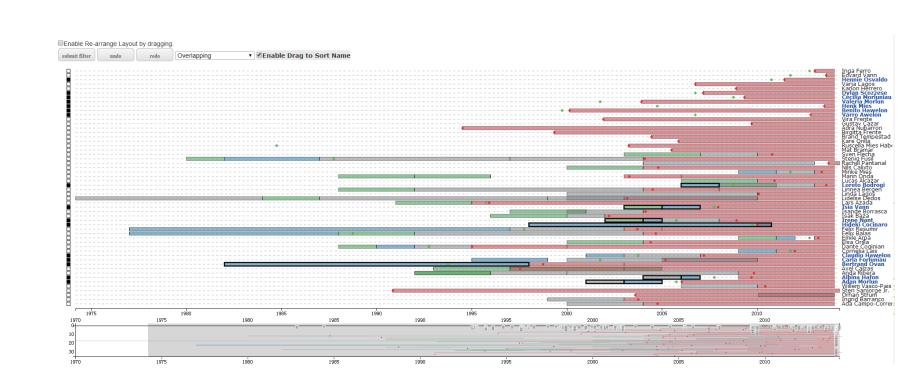
News Reader: Provide news overview

- \* Filterable: Highlight news with keywords.
- \* Zoomable: Stacking news in longer time period.
- \* Operational: Support visual operataions on timeline.

## Resume Reader

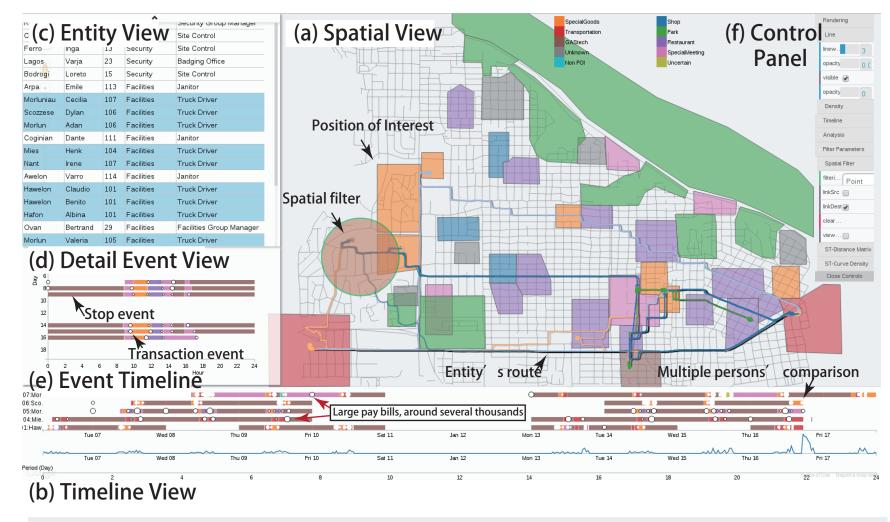
Resume Reader: Identify suspects using conflicts

- \* Conflicts exposable: Display time conflicts directly.
- \* Auto-highlighting: Automatically highlight the relevent people sharing with attributes
- \* Ranking based analysis: Multiple creteria can be applied for the ranking



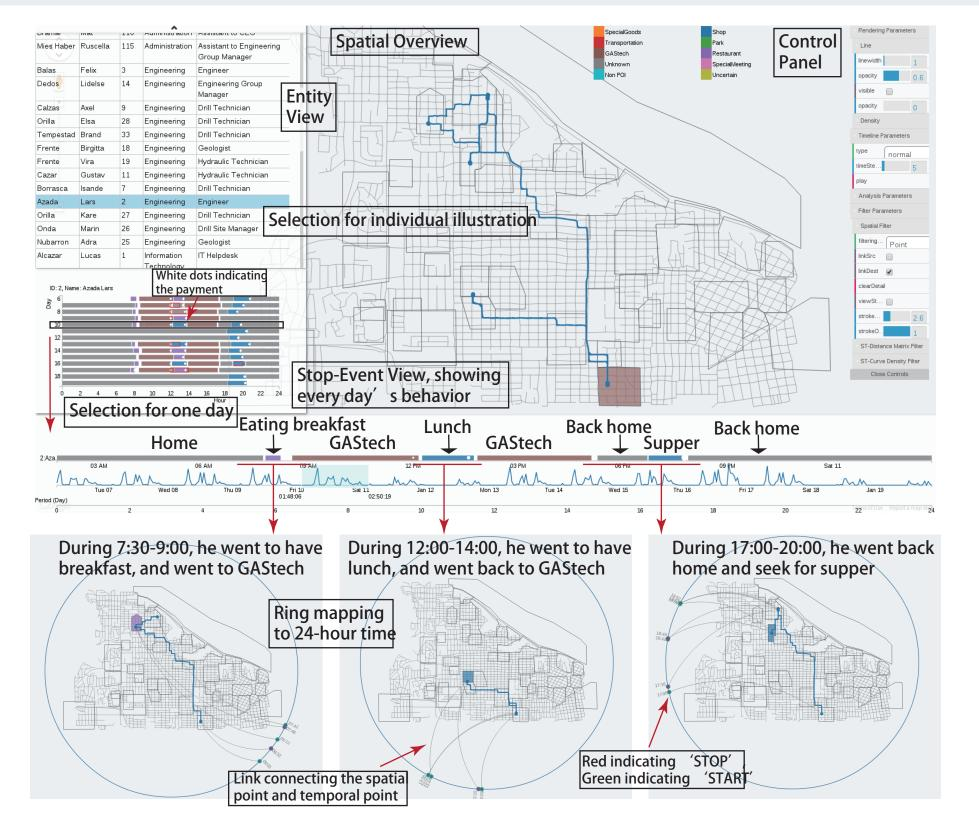
## MC2: MovementFinder: Multiple filters for spatial temporal visual analytics

#### **System Overview**

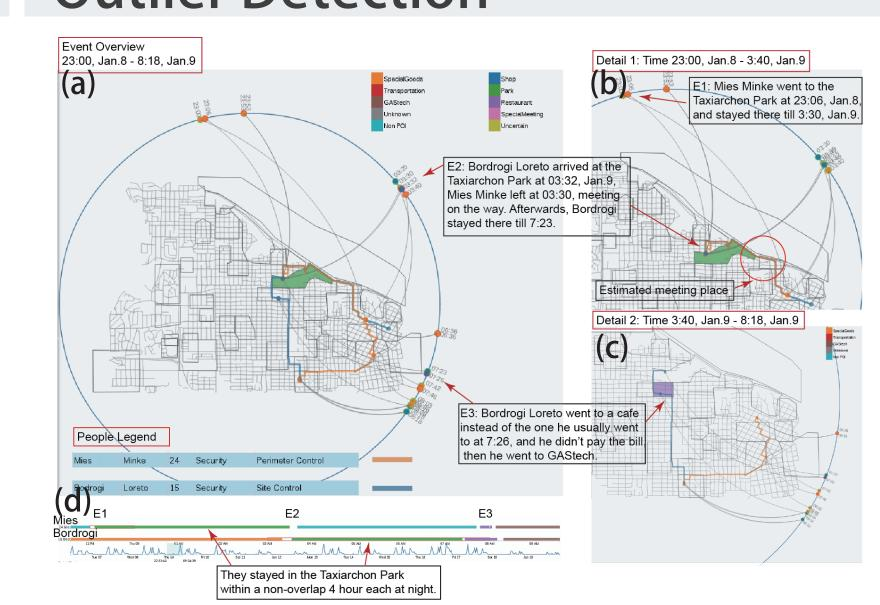


- (a) Spatial view: shows the positions of POIs and GPS tracks. Spatial filters are supported.
- (b) Timeline view: support time and periodical selection. (c) Entity view: shows employee records for selection.
- (d) Detail event view: shows the event sequence.
- (f) Event timeline: shows the event of multiple employees.

#### **General Pattern Detection**



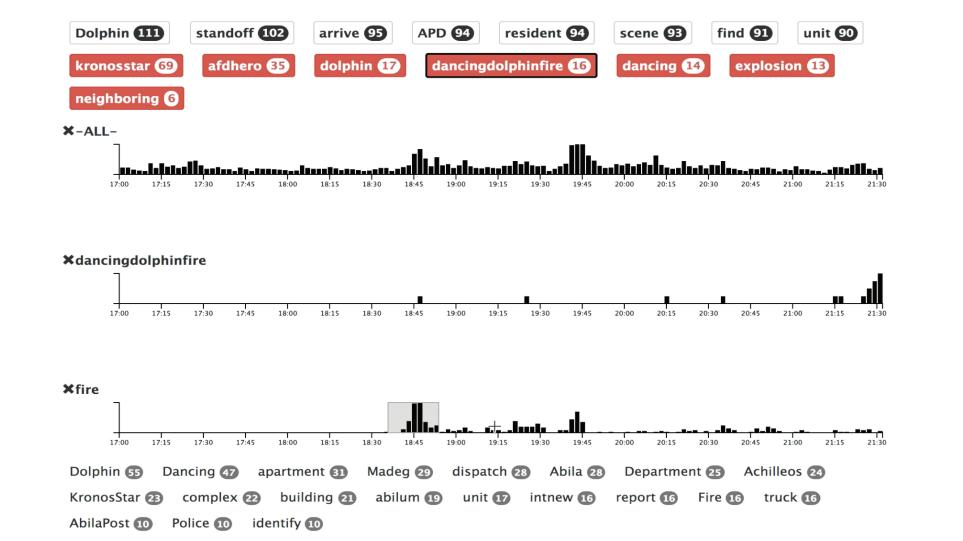
#### **Outlier Detection**



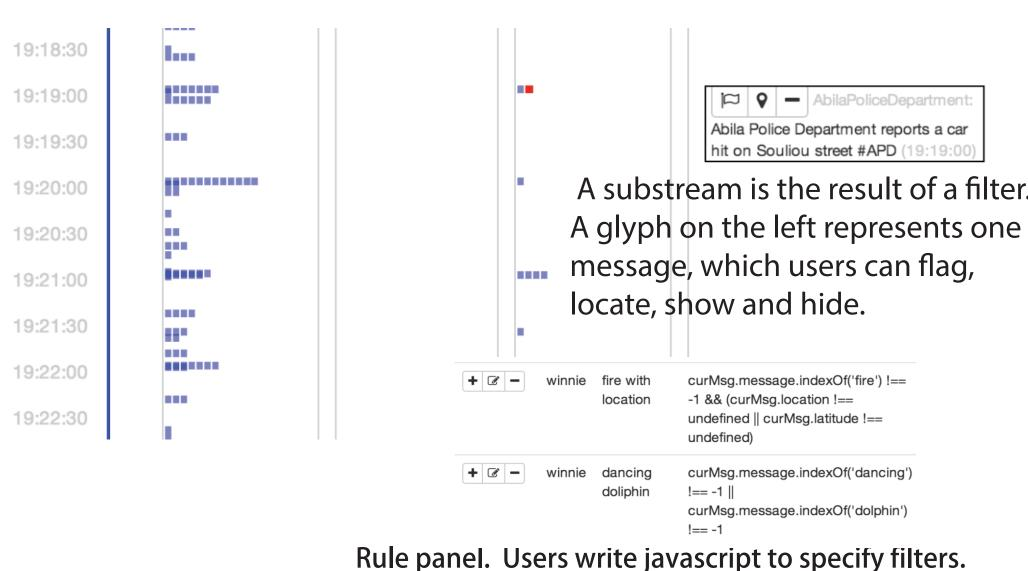
We support multiple filtering exploration, including the spatial filtering, temporal filtering, event filtering for exploration. Event correlation and comparison is supported in the event timeline view and detail circular view.

## MC3: A Platform For Collaborative Visual Analysis on Streaming Messages

### KeywordMonitor-Responsiveness StreamingFilter - Flexibility



Keywords are extracted from message texts, counted and updated in real-time in a monitor page. Latest words with high occurrences are shown in red to notify users. Users can drill down to one word for its occurrence trending, where the start and end time of anevent are easily seen. Co-occur words are also listed.

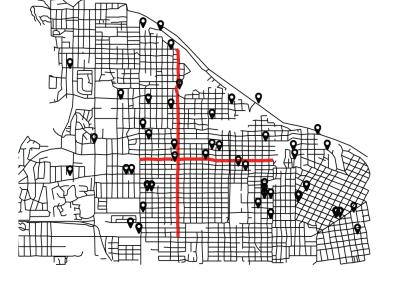


We created filters to organize all messages. We used javascript to specify a filter: incoming messages are evaluated by each rule, and if pass, they enter the corresponding substreams. There is a rule panel for managing rules and map panel inspecting locations.

## Collaboration

We enabled collocated, synchronized collaboration within our team. Each member was in charge of different tasks: one for managing rules and designating sub tasks to others; one for monitoring keywords and reporting emergencies; one for scanning filtered messages; one for locating messages, etc.

The important operations made by one user were broadcasted to others immediately to support findings awareness, while others kept privately to avoid interference.



Map panel. Automatic identified and manual located messages are shown as glyphs on the map.

#### Acknowledgements

This work is supported by National NSFC Project (No. 61170204). The authors want to thank IEEE VAST Challenge 2014 Committe and reviewers.

Contact xiaoru.yuan@pku.edu.cn http://vis.pku.edu.cn

